Popular Architectural Styles

- Georgian/Adams/Federal
- Farmhouse/Vernacular
- Greek Revival
- Italianate
- Gothic
- Mansard/Second Empire
- Queen Anne/Stick/Shingle
- Colonial Revival
 - Garrison, Dutch, English, Spanish
- 3-Decker
- Craftsman
- Modern/International
- Ranch
- Neo-Victorian






New England Architecture



Colonial and Federal Period



Georgian/Adams/Federal

- Rigid symmetry
- Hipped roofs
- Axial entrances
- Sash windows
- Geometrical proportions
- Giant pilasters




- Central pavilion with pediment and pilasters jutting out from front façade
- Decorative elements, such as urns, swags, sheaths of wheat and garlands.

Other early styles



3 circa 1800 Houses









Vernacular Farmhouse



Queen Victoria reigned from 1837-1901



Some Architectural Details



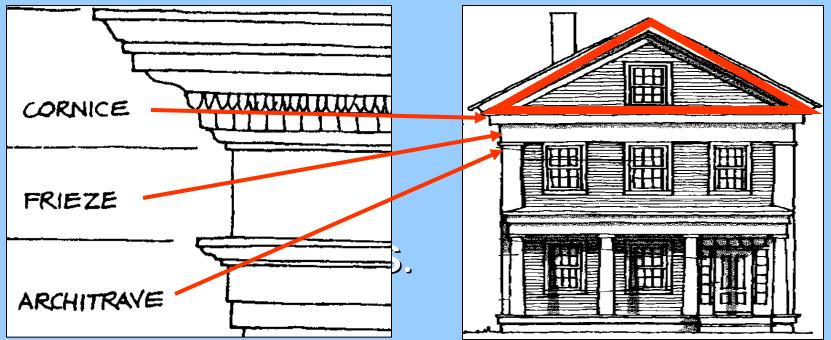






Greek Revival

- Popular 1820-1860
- Gable end oriented to street
- Pediment symbolic of a Greek Temple
- Classical architecture entablature



Greek Revival



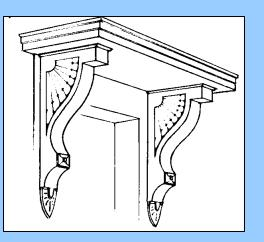
Greek Revival

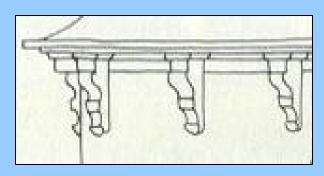



Italianate

Popular 1840-1890

- Gable end oriented to street
- Ornamental window & door hoods
- Bracketed cornice







Italianate









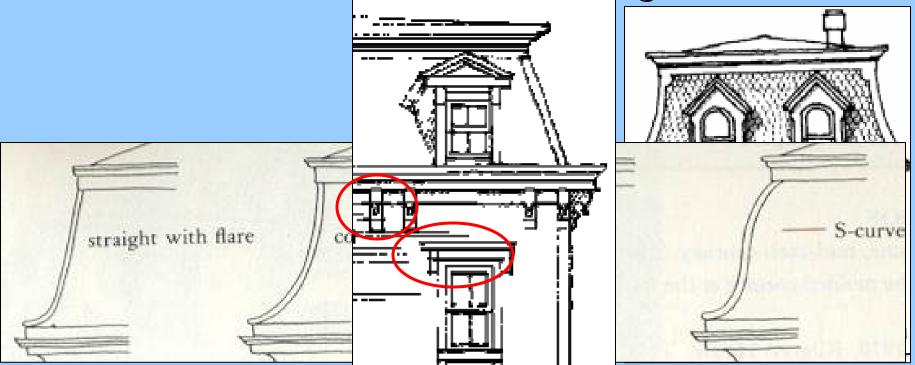




Italianate

Mansard/Second Empire

- Popular 1850-1890
- Mansard Roof/Dormers
- Paired Cornice Brackets
- Raised Door & Window Moldings





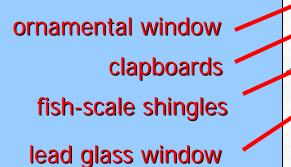


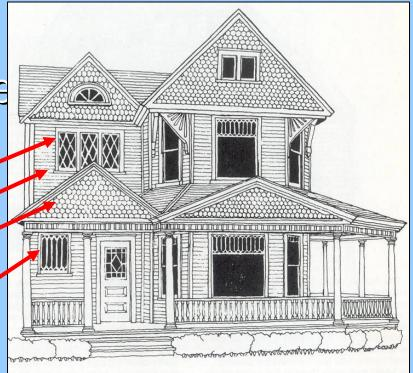


Second Empire/Mansard

Queen Anne/Victorian

- Popular 1870-1920
- Complex & articulated exterior
- Multiple cladding materials & fenestration
- Asymmetrical form
 Prominent porches ofte






Queen An<u>ne</u>


















Shingle

Other Victorian Era Styles







The Round House. Residence of the late ENOCH ROBINSON.

Late 19th and Early 20th Century American Styles





Three-Deckers & Row Houses









One and one half stories

- Symmetrically designed
- Central front door
- Multi-paned windows on each side

Craftsman/ Philadelphia/ Four Square

- Low-pitched roof
- Deep eaves with exposed rafters
- Decorative knee braces.
- 1–1½ stories
- Built-in cabinetry
- Large fireplace, often with built-in cabinetry on either side
- Dormers
- Large, covered front porches with massive, battered columns
- Windows were typically double-hung with multiple lights in the upper window and a single pane in the lower

Craftsman/ Philadelphia/ Four Square






Residence of DR. G. W. W. WHITING, 280 Broadway.

Colonial Revival

- Popular 1900-1940
- Return to classical style & symmetry
- Elaborate front entries
- Columned porches and doors
- Pallaclian windows





Revivals: Colonial, Mission, French, Tudor









Ranch/Split Level

- •Single story
- Long, low roofline
- •Asymmetrical rectangular, L-shaped, or U-shaped design
- •Simple floor plans
- •Open floor plans
- Attached garage
- •Sliding glass doors opening onto a patio
- Large windows
- •Vaulted ceilings with exposed beams
- •Windows often decorated with shutters
- •Exteriors of stucco, brick and wood
- •Large overhanging eaves
- Cross-gabled, side-gabled or hip roof
- •Simple and/or rustic interior and exterior trim


Ranch/Split Level





Annual Preservation Awards Program

- Initiated in 1996; 2012 = 17th Anniversary
- Preservation & Director Awards
- SHS students create representative piece for each winning property (CAD drawings and artwork)
- Winners receive student artwork of property
- SHPC reviews each property for:
 - Consistency with original style/character
 - Compatibility with property and neighborhood
 - Extent of work accomplished
 - Contribution and inspiration to surrounding area
- Ceremony held at Somerville Museum to recognize winners and students





Vernacular Barn











SOMERVILLE ARMORY, SOMERVILLE, MASS.







