Somerville Budget Overview



Mayor Joseph A. Curtatone June, 2014

Investing



Somerville





Investing Today with an Eye on Tomorrow

Investing in our Schools and Neighborhoods

Making the City Safer Through Strategic Enhancements


Improving Inspections and Review By Adding Resources at ISD

A Budget Guided by Our Core Principles and the Community's Orienting Values

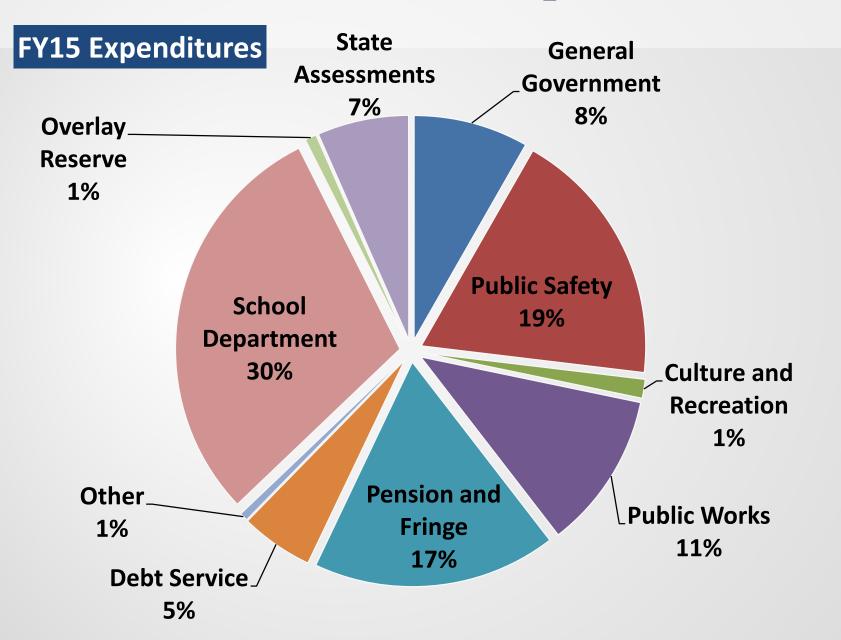


FY2015 Appropriations

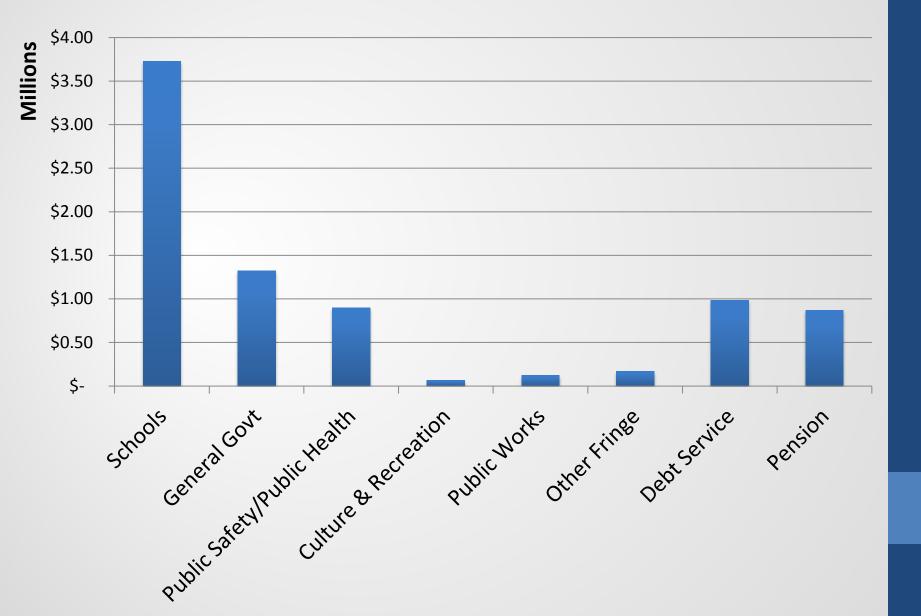
- Proposed Operating Budget = \$203.1 Million
- General Fund Appropriation = \$188.0 Million
- Municipal Appropriation = 3.8% increase over FY2014



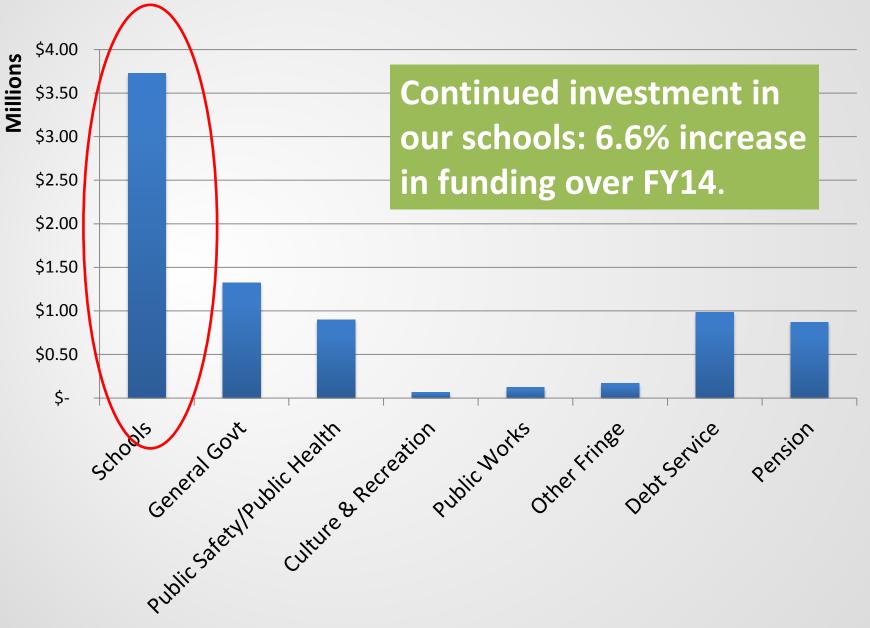
General Fund Expenditures



Appropriations Overview



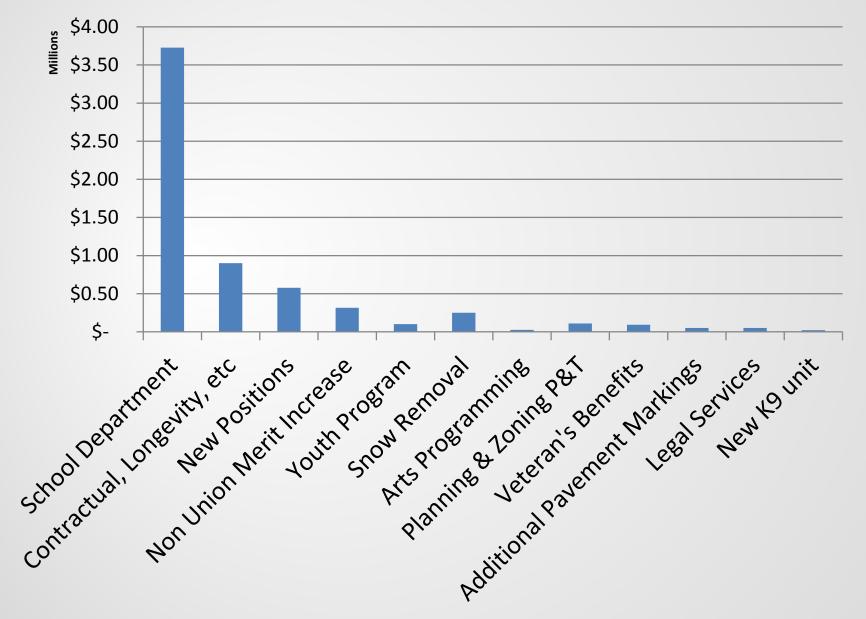
Values Driven Budget



Sound Fiscal Management

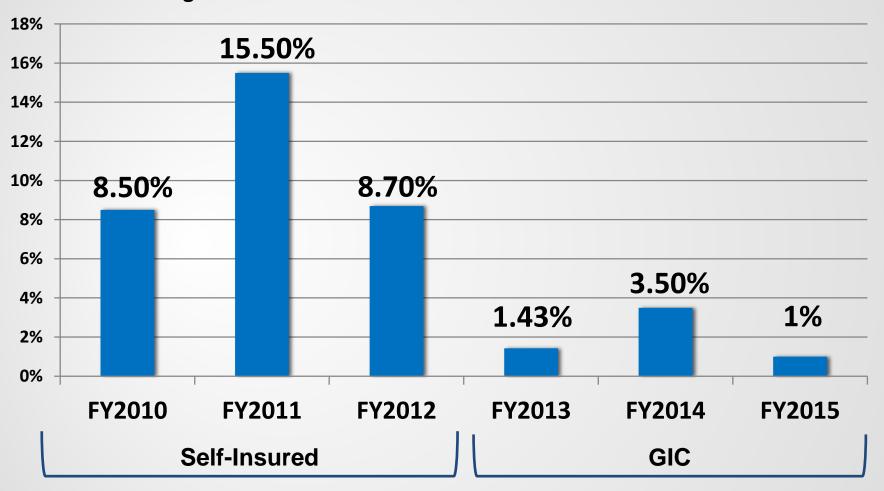


Significant Requests



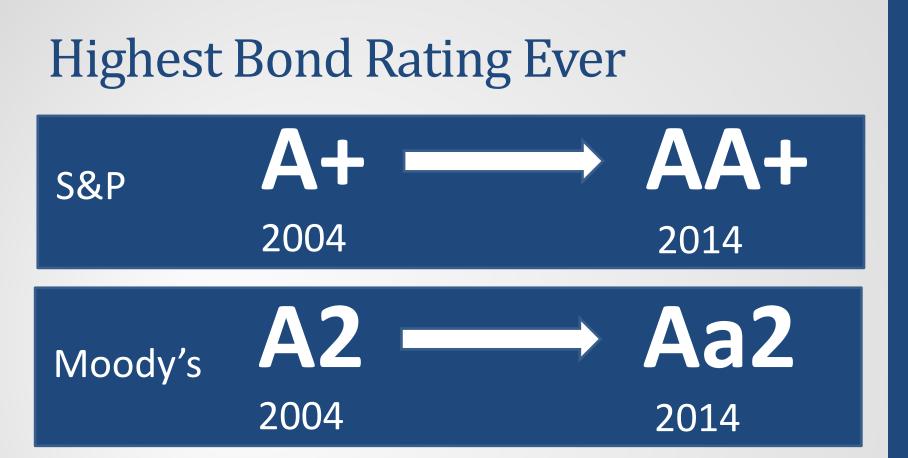
GIC was the prudent choice

Average Health Insurance Premium Increase from Previous Year



Our highest bond rating ever A growing commercial tax base Continually Improving City Services

SMART CHOICES ARE PAYING DIVIDENDS



Ratings guarantee savings for Somerville

Highest Bond Rating Ever

"Strong and growing economy"

"Budgetary performance has been strong"

Summary:

Somerville, Massachusetts; General Obligation

Credit Profile		
Somerville GO		
Unenhanced Rating	AA+(SPUR)/Stable	Upgraded
Many issues are enhanced by bond insurance.		

Rationale

Standard & Poor's Ratings Services raised its rating on Somerville, Mass.' general obligation (GO) debt by two notches to 'AA+' from 'AA-', based on its local GO criteria released Sept. 12, 2013. The outlook is stable.

A pledge of the city's full faith credit and credit secures the bonds.

The rating reflects our assessment of the following factors for the city:

- A very strong and growing economy. Somerval is a four-square-mile city of approximately 74,000, adjacent to Boston and Cambridge. Development has been fairly robust, which has translated to stronger taxable levy growth and ancillary revenues. Its projected per capita effective buying income is 115% of the U.S. The city's per capita market value is \$113.000.
- Somerville's <u>budgetary performance has been strong</u> in our view, with a surplus in the general fund in fiscal 2013 of \$5.4 million, equal to 2.8% of expenditures. Across all funds, the city also realized a surplus equal to 1.9% of expenditures, after adjusting for capital spent from bond proceeds. For fiscal 2014, the city anticipates a surplus, suggesting general fund performance will remain strong.
- The city's budgetary flexibility remains very strong. Audited fiscal 2013 reserves were \$34.8 million or 17% of
 expenditures. Management expects 2014 reserves to remain in line with years past.
- Supporting the city's finances is liquidity we consider very strong, with total government available cash at 30% of
 total governmental fund expenditures and roughly 7x debt service. Moreover, based on past debt issuance, we
 believe the city has strong access to capital markets to provide for liquidity needs.
- We view the city's management conditions as strong with good financial practices.
- In our opinion, Somerville's debt and contingent liability profile is strong. The city maintains roughly \$113 million of total direct debt. Of that amount, we calculate roughly \$11 million is tak-secured enterprise debt with partial self-support. Overall, Somerville's total governmental fund debt service is 4% of total governmental fund expenditures, and net direct debt is 43% of total governmental fund revenue. Further bolstering our view of the city's debt profile is that overall net debt is a low 1.2% of market value and debt amortization is aggressive.
- An additional long-term credit consideration is the city's long-term pension and other postemployment benefit

"Good financial practices"

Other Budget Accolades

Certificate of Achievement for Excellence in Financial Reporting for FY13 CAFR

CITY OF SOMERVILLE

MASSACHUSETTS

COMPREHENSIVE ANNUAL FINANCIAL REPORT



For the Fiscal Year Ended June 30, 2013

Joseph A. Curtatone, Mayor Edward Bean, Finance Director

Prepared by the City of Somerville Finance Department

GFOA Distinguished Budget Presentation Award for FY14 Budget

City of Somerville FY2014 Municipal Budget

government finance officers association Distinguished Budget Presentation Award

PRESENTED TO
City of Somerville

Massachusetts For the Fiscal Year Beginning

July 1, 2013





Mayor Joseph A. Curtatone

Our Past Investments are Paying Off...

Projecting **\$4M** in new growth property tax revenue (\$2.4m from Assembly Row)*

\$1M in new building permit revenue from blocks 5 & 6



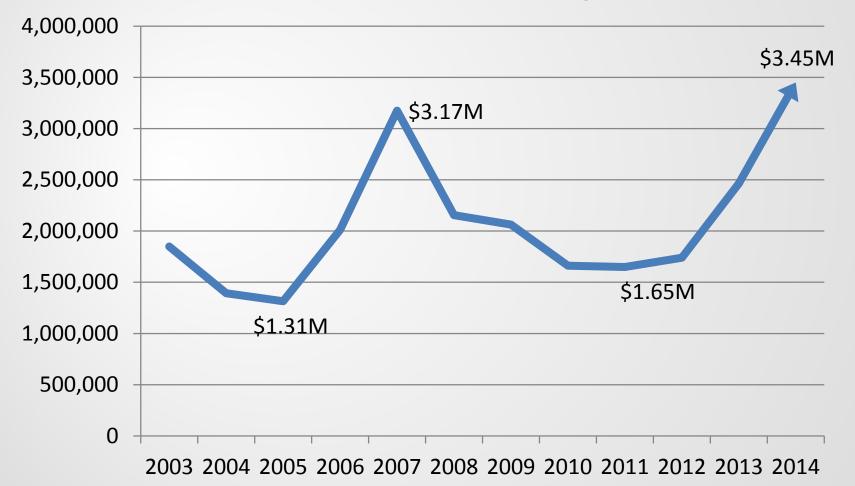
\$101m projected in captured increment tax dollars over 30 years from the DIF blocks 1,3, and 4 (\$60 m net after debt service)

Assembly Row

*DIF taxes; \$1.4m net after debt service

Most New Growth in a Decade

Annual New Growth – FY2003 through FY2014



This growth allows us to continue to invest without raising fees and fines.

The only significant fee change will be to increase the Building Permit fee.

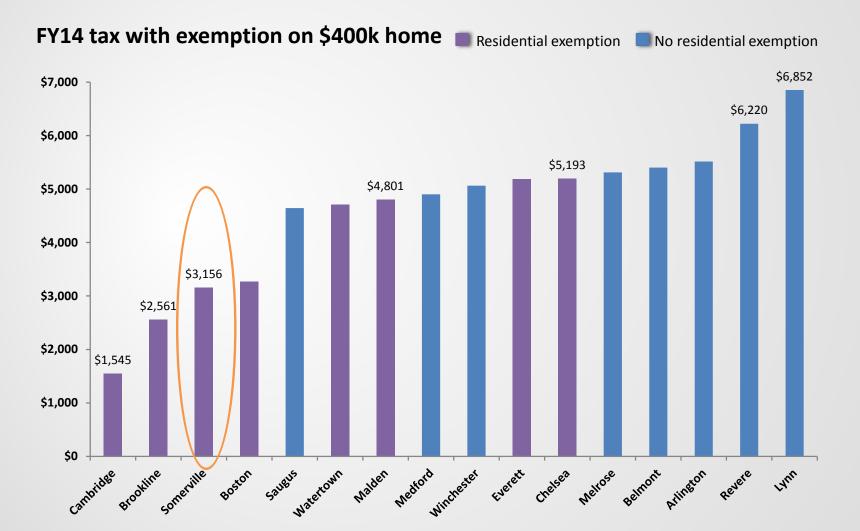
\$19 per \$1,000 construction cost



\$20

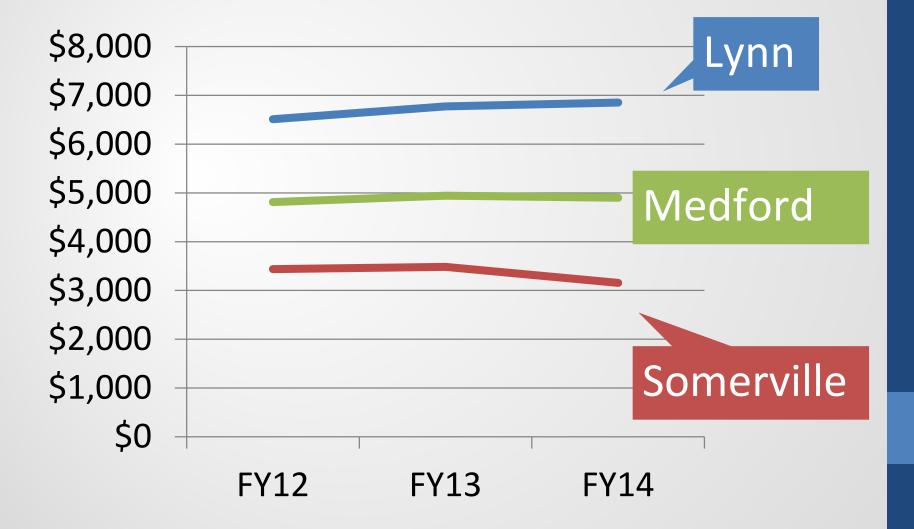
per \$1,000 construction costs over \$100K

We're holding taxes low



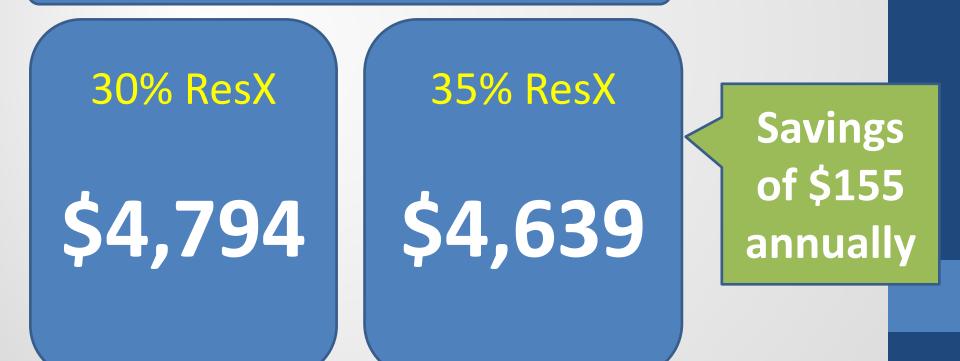
The Somerville fiscal year 2014 residential exemption is **\$1,907.53**.

Tax on \$400k Property w/ Residential Exemption



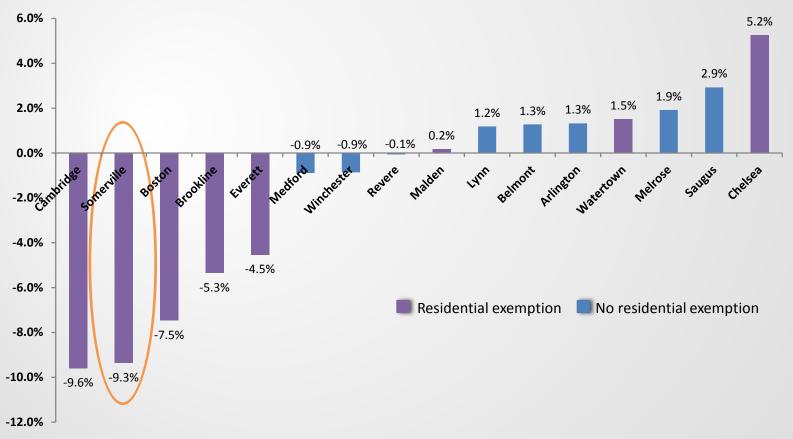
Hearing TODAY on raising Residential Exemption from 30% to 35%

Average Tax Bill for Two-Family Property in Somerville



One of the largest Declines in Property Taxes

Percent change in tax on \$400k property with residential exemption, FY13-FY14



We're holding taxes low: Commercial Rate

FY14 commercial tax rate



54% drop in state aid between FY2000 & FY2013*

\$34m

\$90,000,000 \$80,000,000

\$76m

2000 2002 2004 2006 2008 2010 2012

. , ,

\$70,000,000

\$60,000,000

\$50,000,000

\$40,000,000

\$30,000,000

\$20,000,000

\$1<mark>0,000,000</mark>

\$0

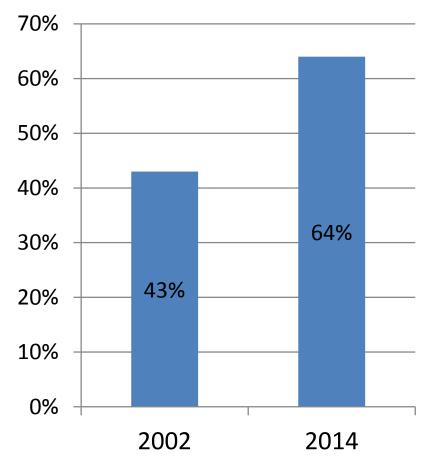
*adjusting for inflation

\$41.6 M in State Aid cut since 2000*

Taxpayers Pick up the Burden

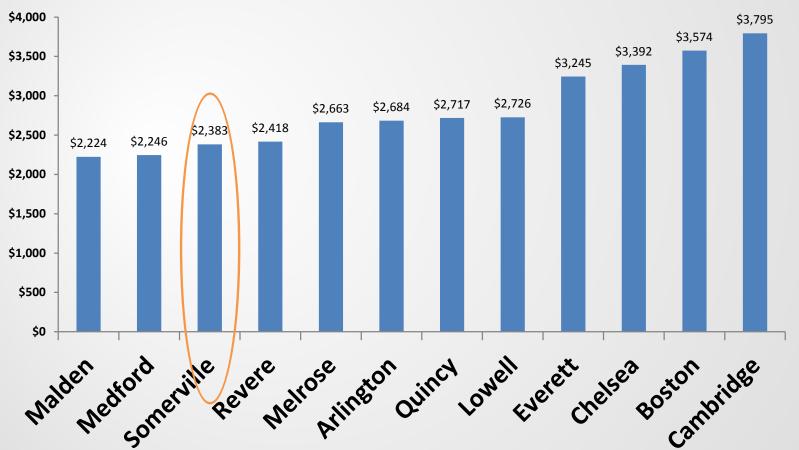


Percent of Budget Covered by Tax Revenue



Some of the Lowest Spending Per Capita





Spending per Capita (General Fund FY13)

Somerville: \$2,383

Boston: \$3,574

Cambridge: \$3,795

INGROUPPED J111

THE TATAL PRODUCTION TO THE PRODUCTION OF THE PR

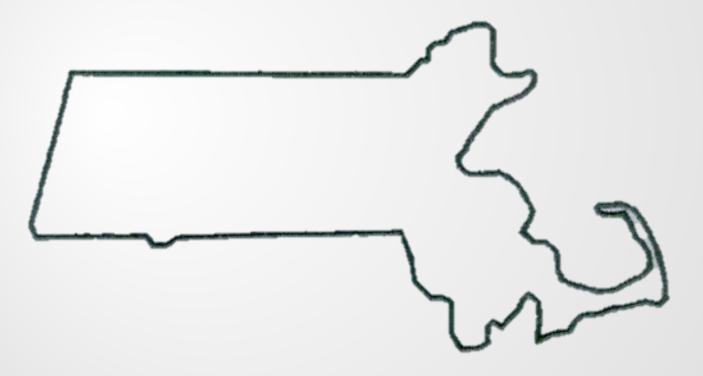
Un Yosenin

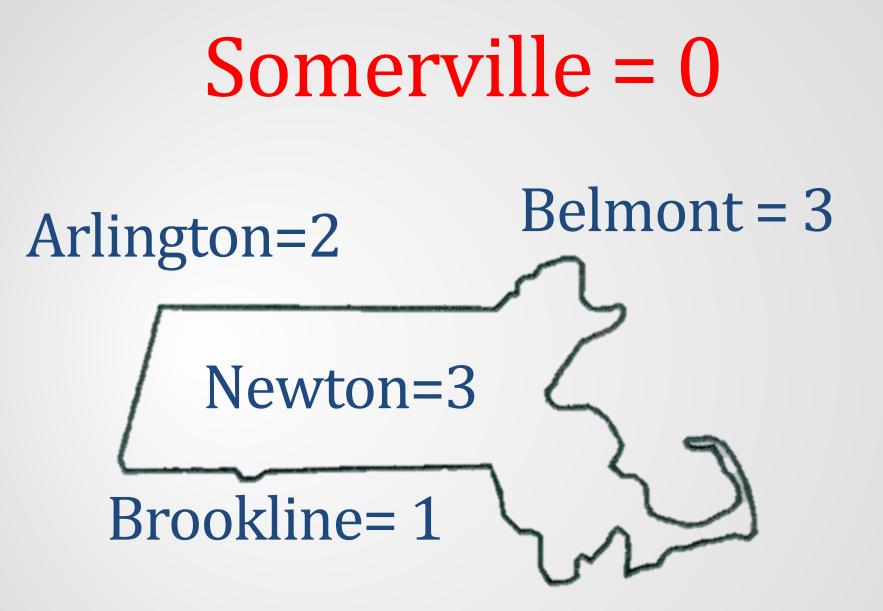
INTERT CONTINUES

TERRETERING TRANSPORTERIES TO THE PROPERTY OF THE PROPERTY OF

Since 2000,

220 Mass. Communities have requested 1,423 overrides



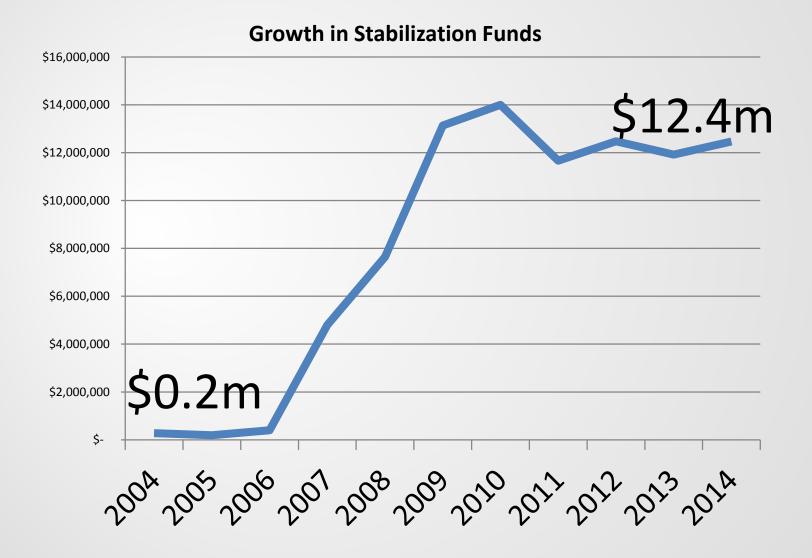


Growing Somerville's Free Cash





Expanding Our Stabilization Funds



Finding Cost Savings Everywhere

- Streetlights have saved more than \$600k over the past 2 Years
- Correcting a glitch in the Ch. 90 formula will mean more money for street repairs
- E-payables generated over \$70,000 as well as reduced paper

1 Part

 Lower debt costs from bond rating increases

Innovations in Service, for example...



Parkmobile

 Enhance current parking meters with pay-by-cell technology.

Data Dashboard

- Done in-house
 - Accessed by thousands

The City of Somerville's Key Systems Indicators

Housing

Summary Housing Units in the City 33,720 SomerVision goal for new housing: 6,000 Permanently Attordable: 1,200 (20%) More Info

Somerville's stock of affordable housing units has increased by nearly 500 since 2002. These units represent almost 10% of the City's housing stock. Somerville residents set a goal of adding an additional 1,200 affordable units through the SomerVision process.

Somerville is thriving because we invest, for the long-haul, in our orienting values



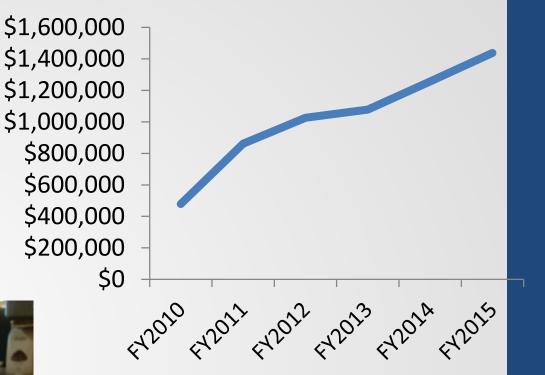
Make Somerville a Great Place to Live, Work, Play and Raise a Family







Local Meals Excise Tax Revenue is Up **15%**



Local Room Excise Tax revenue is Up **4.6%**

Photo by Chris Devers

Businesses are choosing Somerville net new small businesses in square miles since 2010

As of 2014

Our reputation for good management and innovation is growing

- "Best Run City in the Commonwealth" – Boston Globe Magazine
- All-America City 1972, 2009
- 100 Best Communities for Young People – 2008, 2009, 2010, 2011
- Green Communities Award
 2011
- E-Government Award 2007-2011
- U.S. HHS Let's Move Award
 2011

The New York Times

How Happy Are You? A Census Wants to Know



Residents of Somerville, Mass., like Jamie Thatcher and Maddle Carlson, are being asked to rate their happiness on a 1-to-10 scale.

By JOHN TIERNEY Published: April 30, 2011

SOMERVILLE, Mass. — When they filled out the city's census forms this spring, the people of <u>Somerville</u> got a new question. On a scale of 1 to 10, they were asked, "How happy do you feel right now?"

Our Quality of Life is Gaining Notice

- 9th Most Bikeable City in USA
- 7th Most Walkable City walkscore.com
- Healthiest City in Massachusetts
 2010 MA Health Council
- One of 14 best places to live in MA

 Boston Magazine
- "One of the 27 Coolest Suburbs" Travel & Leisure
- "Best Place to Date a Nerd" Match.com



Listening to the Public: Community Budgeting

We can make smarter investments knowing what the community wants.

At 3 Community Budgeting sessions residents shared over 200 ideas about investments they want made in those values.



Residents outlined their broad values in SomerVision.

t dodgeball oomball league

Curling

Zumba

Investing in Somerville Talent

Redesigning Compensation

 Competitive pay scales that will attract and retain qualified workers



Promoting Transparency

- New framework for annual evaluations
- Tying salary increases to performance

Investing in Somerville Talent

New Collective Bargaining Agreements Settled

- School Custodians
- Crossing Guards



Investing

the Next Generation

Listening to Residents



*Residents consistently rank schools as a top priority. Their perception of the schools is highly predictive of their satisfaction with the City.

overallwouldyousaythatthecityofs	
nowsatisfiedareyouwithyourlifein	
publicschools	
appearancemaintenceofparks	
trafficenforcement	0-
policeservices	0
whichagegroupdoyoufallinwouldyou	0
recreationprograms	••••••
streetcleaning	·····
snowremoval	••••••
whenitcomestoparkingenforcementi	•••••
servicesforyouth	•••••
sidewalkmaintence	••••••
garbagecollection	•••••
howlonghaveyoulivedinsomerville	0
yardwastepickup	•••••
areyouofhispaniclatinoorspanisho	•••••
areyoupresently	•••••
ward	•••••
intowhichofthefollowingcategorie	00
codeenforcementweedsabandonedbui	•••••
whatisyourmaritalstatus	••••
fireservices	•••••
whichwardofsomervilledoyoulivein	•••••
weightnew6142011	0
gender	••••••••••••
doyouownorrentyourhome	•••••••••
publiclibraryservices	0
streetmaintencepotholespavinge	0
howmanychildrenundertheageof18li	0
	10 2

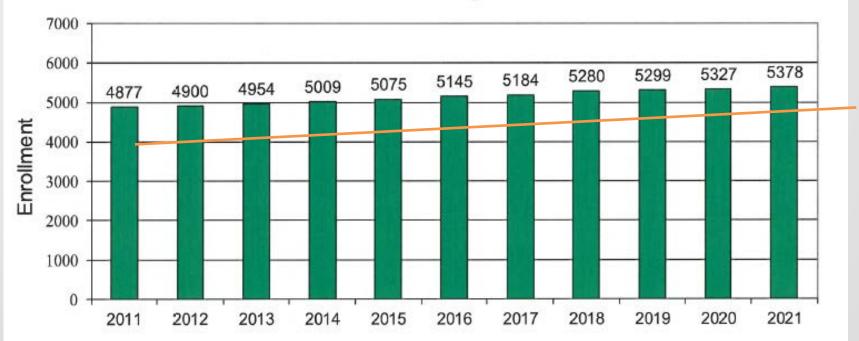
40 50 %IncMSE

Enrollment Projected to Rise

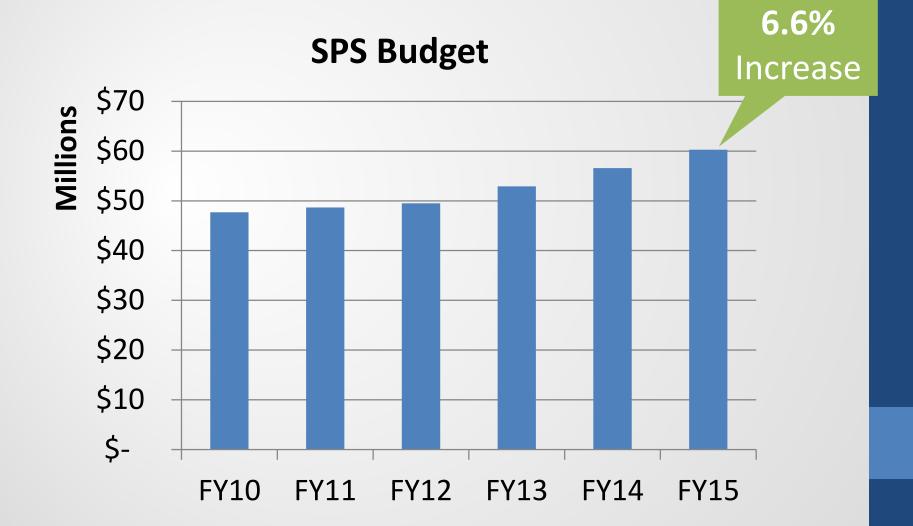
NESDEC

Somerville, MA Projected Enrollment

PK-12 TO 2020 Based On Data Through School Year 2011-12



A Historic Investment in Our Schools: a 26% increase since FY10



Expanding Early Education

- New SPS/Head Start classroom partnership at Healey School
- Developing innovative early childhood network with Tufts-STELLAR program



 Recruiting new early education director

Investing in Diversity

- Additional reading support for Argenziano and Healey schools
- New ELL program liaison
- Expanding special needs teaching staff




Investing

in

Safety

Making the City Safer

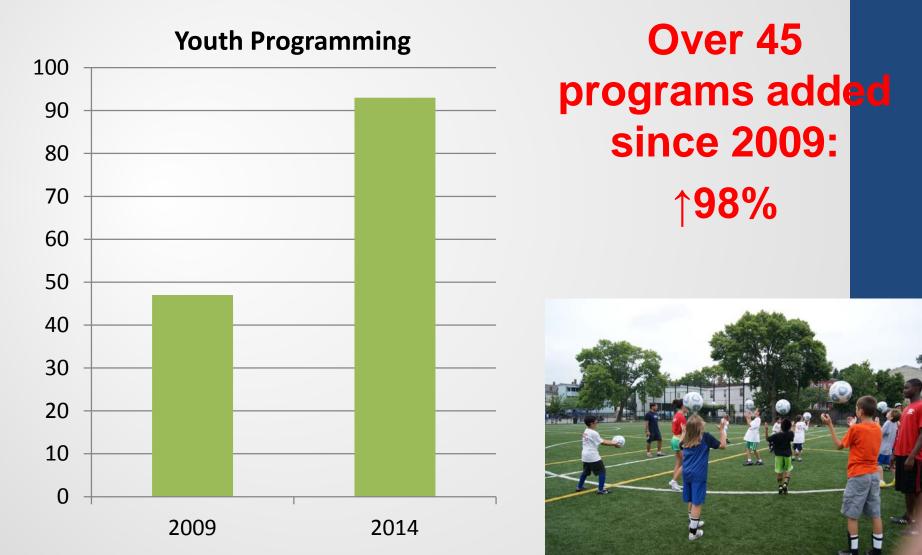
- FIRE Fire Protection Engineer new civilian position will allow us to move firefighter back into suppression unit from prevention unit
- Police Senior IT Specialist
- K9 unit last dog was retired due to promotion of his keeper
- \$50K for additional pavement markings – complete streets/public safety



Investing in

Community

Keeping our youth healthy and active: Investing in Recreation



Continuing to Improve Customer Service in ISD

- Senior Code Enforcement Inspector (food safety)
- Plumbing & Gas fitting inspector
- Zoning Review Planner (ISD/Planning & Zoning liaison)
- Paralegal
- Additional Prof. & Tech. investments in Food Safety and Emergency Preparedness

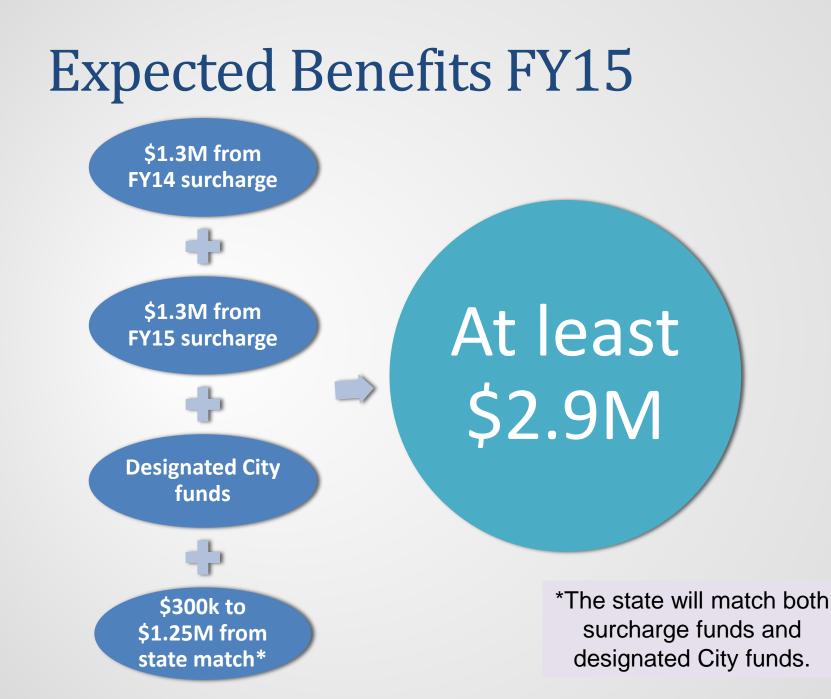


Community Preservation Act

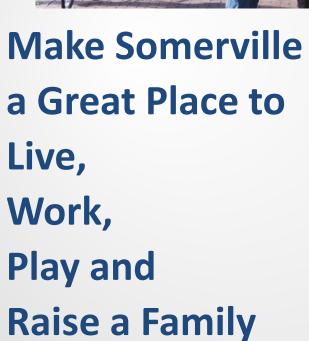














FAMILY